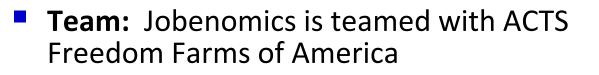
# *Jobenomics:* The economics of small business and job creation.



### *Jobenomics Freedom Farms:* Goal is to Create 112 veteran controlled agriculture communities and 25,000 veteran-owned micro-farms within the next 5-years.

Chuck Vollmer 17 May 2017

# **Jobenomics ACTS Freedom Farms**



- Mission: Provide a solution to the world's food shortage through self-sustaining and supportive live-work communities.
- Vision: Provide quality foods in harmony with the global environment, while empowering individuals to become an important partner in high-tech controlled environment agriculture.
- Strategy: 1) home ownership combined with an agriculture career, 2) corporate owned hydroponic commercial growing operations and 3) contracted privately owned and operated micro-farmers





Veteran Owned...Hydro-organically Grown



#### Initial operations: 25,000 veteran-owned micro-farms in 5-years.

# **Jobenomics Freedom Farms**



Initial cadre will be mostly veterans (vetting and financing considerations) but will also include non-veterans.





- Central controlled agricultural center (AG Core) manage and source crop production, processing, distribution and sales to fresh market outlets (grocery, restaurants, and international).
- Each micro-farm will consist of the land, 2,500 sq. ft. home and a leased state-ofthe-art hydroponic and vertical agriculture 6,000 sq. ft. greenhouse that will be equipped and supplied by AG Core.



Estimated \$30,000 to \$50,000 annual salary per micro-farmer.


## **Worldclass Vendors**












Leading controlled environment agriculture (CEA) companies.

# **Hydroponic Technologies**





### Demonstration Commercial Hydroponic Farm and Live-Work Master-Planned Agricultural Community: Rosamond, CA



- 1280 acres with 300 affordable housing units each sitting on 2acres designated for veteran-owned greenhouse and micro-farm.
- Equipment financing secured. Operational financing in negotiation.
  Jobenomics Freedom Farms looking for East Coat Demo Site.

# **Jobenomics Erie Freedom Farms**



	Jobenomics Erie Program	Direct Jobs (est. 5 Years)	% of 3,500 Job Goal	
Urk	oan Agriculture	650	19%	
	Micro-Farms (150)	450	13%	
	Controlled Agriculture Center	200	6%	

- 650 new <u>direct</u> jobs within next 5-years (not including temporary demolition, construction or long-term indirect jobs)
- Initial location: 1573 West 39<sup>th</sup> Street, Erie (VMCE)



Initial focus will be on hydroponic and vertical indoor farming.

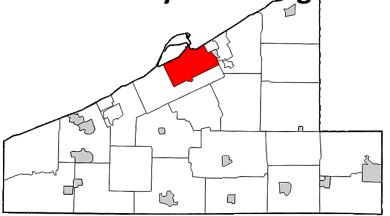
# Jobenomics Erie Freedom Farms (2)



**Options:** 

- Urban/Rural
- AG Core: New/Refurbished
- Micro-Farms: Live-On/Live-Near

Erie City, Erie County or NE Pennsylvania Region







Jobenomics is currently exploring options.

# **Erie Veteran-Owned Firms**



 Initial effort will involve veterans but be ex JOBENOMICS other demographics.

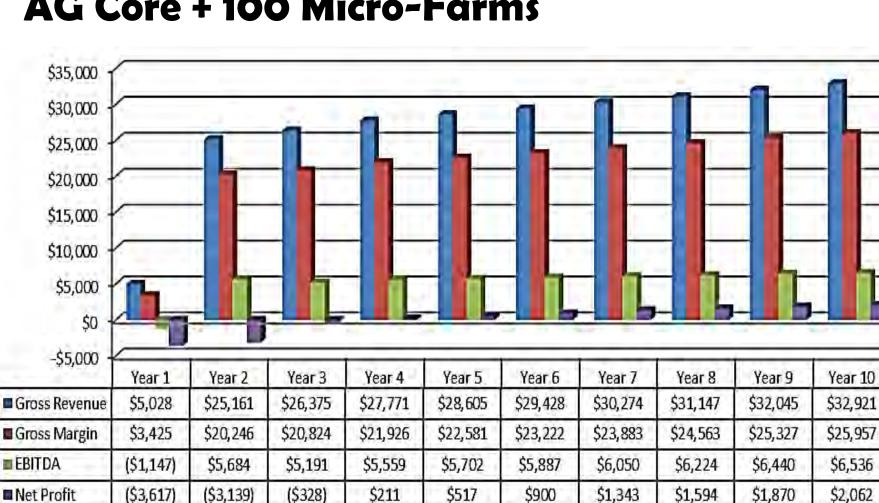
Source: U.S. Census Bureau (2012)	Erie City	Erie County
Total Firms	6,280	18,667
Men-owned firms	55%	58%
Women-owned firms	31%	30%
Minority-owned firms	16%	7%
Veteran-owned firms	8%	9%
Number of Veteran-owned firms	471	1,639

Veterans Miracle Center Erie (VMCE), a highly respected local 501c3 non-profit organization, will lead Jobenomics Erie's veterans programs..



John Kowalczyk, VMCE Founder, leads J-Erie's veterans programs.

### Jobenomics Freedom Farms Estimated Financials (in 000s) AG Core + 100 Micro-Farms



#### Estimated \$30,000,000+ annual revenue to Erie.

OBENOMICS

**Freedom Farms** 

### Jobenomics Freedom Farms Estimated Financials (in 000s) For 1 Micro-Farm



\$300 1							_		-	
\$250 -	<u> </u>			12		-			6	1
\$200 -		1	1	1	1					
\$150 -				1	1					
\$100 -	-	1L	14	1	h			1		
\$50 -										
\$0 -			-			-	-	-		
ŞU T										
-\$50 <del>-</del>	Year 1	Year 2	Year 3	Year 4	Year 5	Year 6	Year 7	Year 8	Year 9	Year 10
-\$50 -	Year 1 \$75	Year 2 \$189	Year 3 \$204	Year 4 \$213	Year 5 \$220	Year б \$22б	Year 7 \$233	Year 8 \$240	Year 9 \$247	Year 10 \$255
-\$50 <del>-</del> ∎Sales		Lat erro	L. Longer					10.00	Li a Don i	100 A.C. A.C. A.
-\$50 - Sales Gross Margin	\$75	\$189	\$204	\$213	\$220	\$226	\$233	\$240	\$247	\$255
	\$75 \$52	\$189 \$138	\$204 \$149	\$213 \$155	\$220 \$160	\$226 \$165	\$233 \$170	\$240 \$175	\$247 \$181	\$255 \$185

#### Estimated \$56,000 annual farmer earnings.

# **Sources Of Funding & Support**



#### Startup Capital & Support

- Corporate sponsorship
- Government bonds and grants
- Debt financing and/or equity investment (7%-9% interest)
- Special programs (e.g., HUD Section 203, 3 and 8 funding, EB-5)
- Philanthrocapitalism

#### Sustaining Capital & Support

- Urban mining and urban agriculture profit sharing
- Corporate hiring and subcontracting
- New business hiring and profitability
- Mezzanine financing
- Micro-business loans

Jobenomics is pursuing (1) Wall Street investors and (2) establishing a CDFI-Community Development Financial Institution/CDE- Community Development Enterprise – both of which require seed-funding from the local community.



#### **Contact Information**

### **Charles D. Vollmer**

### **Jobenomics**

Founder & President www.Jobenomics.com www.JobenomicsErie.com

### **ACTS Freedom Farms**

Vice Chairman, Advisory Council www.ACTFFA.com

> 703-319-2090 Direct 703-407-4747 Cell/Text